

COMPANY PRESENTATION

INTERMONTE

December 5th, 2024



Member of **Euronext Tech Leaders**





Certain statements in this slide show, including those addressing the Company's beliefs, plans, objectives, estimates or expectations of possible future results or events, are forward-looking statements. Forward-looking statements involve known or unknown risks, including general economic and business conditions, and conditions in the industry we operate and may be affected should our assumptions turn out to be inaccurate. Consequently, no forward-looking statement can be guaranteed and actual future results, performance, or achievements may vary materially from those expressed or implied by such forward-looking statements. The Company undertakes no obligation about the contents nor to update the forward-looking statements to reflect events or circumstances that may arise after the date hereof.



- 1. Overview
- 2. Markets and Growth Drivers
- 3. Our Strategy and Market Approach
- 4. Financial Highlights
- 5. Current Outlook
- 6. Multiples & Comparables

OVERVIEW

A PRIMARY PLAYER PROVIDING MEDICAL, INDUSTRIAL AND CONSERVATION LASER SOLUTIONS WORLDWIDE



World Class Hi-Tech company

Hi-Tech industrial group providing laser solutions with proprietary technologies and know how developed over 40 years



Listed on Euronext STAR Milan of Italian Stock Exchange since year 2000 and member of Euronext Tech Leaders



Within Worldwide leaders in its space



Active worldwide on several laser application segments and markets...



...progressively widening its globalwide presence achieving continuous growth over the years



>40

YEARS OF EXPERIENCE



>20

SUBSIDIARIES



8

COUNTRIES WITH DIRECT PRESENCE



14

PLANTS

WE CREATE LIGHT, ENERGY, WAVES



MEDICAL

Our energy based systems improve people's well-being and life quality.

In the SURGICAL SECTOR, our minimally invasive technology systems minimize pain, side effects and risks of surgical procedures and hospitalization days.

In the AESTHETIC SECTOR, our systems satisfy the growing desire of individuals to improve their appearance also reducing pathological or painful imperfections.



INDUSTRIAL

LASER CUTTING and MARKING SYSTEMS productivity of our customers Improve the manufacturing plants also limiting the environmental impact of manufacturing processes minimizing waste, fumes generated by the process, use of chemical additives, and allowing to eliminate the need for inks, solvents or glues within the process.



CONSERVATION

Our LASER SYSTEMS PRESERVE artworks of the universal heritage of our communities.



MSCI ESG RATINGS

Sustainalytics

OUR STRATEGY FOR A SUSTAINABLE FUTURE:

Create value over time and be ready to successfully meet the future challenges

R&D



R&D dept.

ESG ratings



>20 MLN

Yearly R&D investments



> **320**



> 220 R&D specialists

PRODUCTS



> 60.000

Laser sources installed worldwide



ISO 9001 e ISO 13485

Certifications



ISO 14064
Certification for El.En.



> 60

Quality & Regulatory specialists

PEOPLE



~21% under 30 years

>2.000 employees

50% of employees hold a university degree



WELFARE at the heart of business projects.

Workspaces were renewed for several Group companies: employees well-being was increased and plants'energy efficiency as well



>43,900 HOURS Training

ENVIRONMENT



6 Photovoltaic systems active in 23

2 New photovoltaic plants for 2024



10%

Self-produced electrical energy share of the 2023 total consumption



28%

Electrical energy purchased from renewable sources with respect to 2023 total consumption

80s

Production of CO₂ lasers for dermatology, surgery and therapy

1981

Incorporation of El.En.S.n.c

90s

Development of short pulse Nd:YAG lasers for dentistry and minimally invasive surgery treatments

1990 - 1993

Incorporation of Deka MELA S.r.l., Lasit S.p.A. e Cutlite Penta S.r.l.

1998

Smartepil (Deka Mela S.r.l.) - first long pulse Nd:Yag laser for dermatology and hair removal

2000

El.En.S.p.A. listed on the italian stock market

2002

Smartlipo (Deka Mela S.r.l. **laserlipolisi**°: localized removal of adipose deposits with minimally invasive treatment

Acquisition of Cynosure Inc.

2003

Smartxide DOT* Therapy (Deka Mela S.r.l.)
dermatological surgery, anti-aging
treatments,removal of pigmented lesions and
scars

Acquisition of Asclepion GmbH

2004

Acquisition of Quanta System

2005

Acquisition of Asa

Cynosure IPO on Nasdaq

2007

Incorporation of a JV in China: Wuhan Penta Chutian Co.Ltd

Incorporation of Cutlite Do Brasil Alta Tecnologia Ltda

2008

Mediostar XT (Asclepion GmbH) esthetics and hair removal.

Industrial sector El.En. – creation of the BLADE RF CO, **BLADE RF** laser sources family

Litho (Quanta System S.p.A.) surgical, treatment of kidney stones

2009

Plus RF (Cutlite Penta S.r.l.) with RF El.En. sources for metacrilate and wood cutting systems

Incorporation of Esthelogue S.r.l.

2010

Smartxide² (Deka Mela S.r.l.) laser system with CO₂ radio frequency (RF) laser sources for dermatological surgery and aesthetics

2011

Mediostar Next (Asclepion GmbH) aesthetics, hair removal



2012

Monna Lisa Touch™ (Deka Mela S.r.l.) for the treatment of vaginal atrophy

Cyber (Quanta System S.p.A.) surgery, Lithotripsy and BPH

2013

Incorporation of second JV Penta Laser Equipment (Wenzhou) Co.Ltd

2015

Bolt (Penta Chutian e Wenzhou - China) enhanced system for laser metal cutting

Discovery Pico (Quanta System S.p.A.) tattoo and pigmented lesions removal and dermatological treatments

HIRO TT (ASA S.r.l.) painful pathologies of the muscle and skeleton

Fiber Plus (Cutlite Penta S.r.l.) first metal cutting laser system equipped with fiber laser source

2016

Motus AX with Moveo (Deka Mela S.r.l.) hair removal,removal of pigmented lesions

Juliet® (Asclepion GmbH) for the treatment of vaginal atrophy

Deka M.E.L.A. S.r.l. and Quanta System S.p.A. join their commercial brand names into **Reinassance*** for the Italian market

2017

Industrial sector RF 1222 CO_2 RF laser source "The Big Boy"

2018

ONDA Coolwaves°(Deka Mela S.r.l.) the first microwaves technology system for body contouring

2019

The Chinese subsidiary Penta Laser Equipment (Wenzhou) Co.Ltd incorporates Penta Laser Technology (Shangdong) Co.Ltd

Acquisition by Quanta System of Galli S.r.l. a precision mechanical components manufacturing facility.

2020

Schwarzy (magnetotherapy) Red Touch (dermatology) Again (hair removal) Dr.Arnold (magnetotherapy)

2021

Lasit Laser Polska incorporated by Lasit in Poland

Glide (dermatology)
Chrome Laser Station (dermatology)

2022

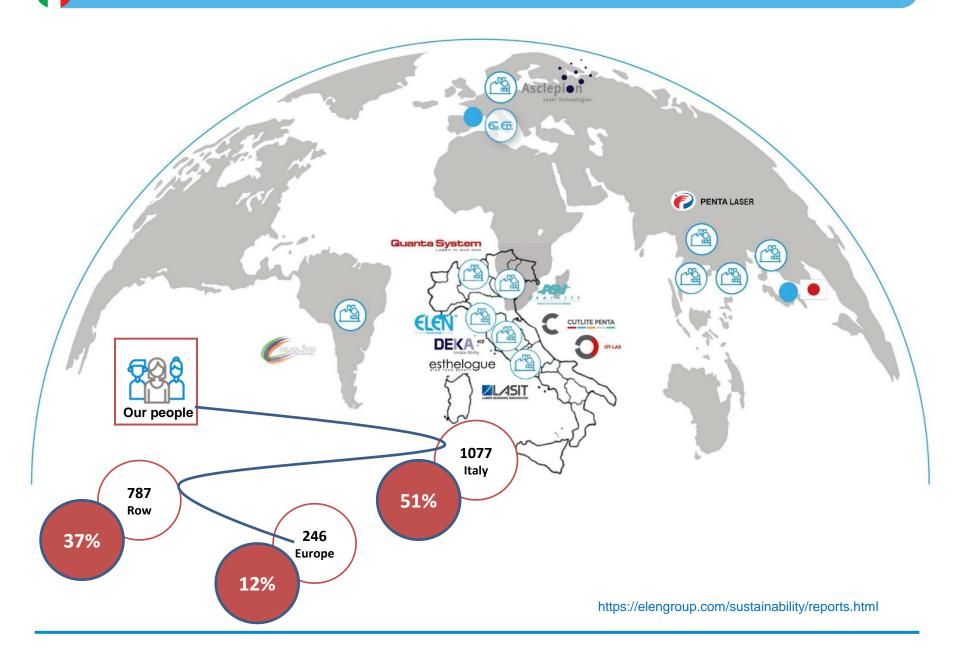
Lasit Laser Iberica incorporated by Lasit in Spain

Acquisition by Penta Laser Zhejiang of **Shenzhen KBF Laser Tech Co. Ltd**

2023

Lasit Laser Deutschland GmbH incorporated by Lasit in Germany

Lasit Laser UK Ltd incorporated by Lasit in UK





Pigmented lesions



Hair removal/ Vascular lesions



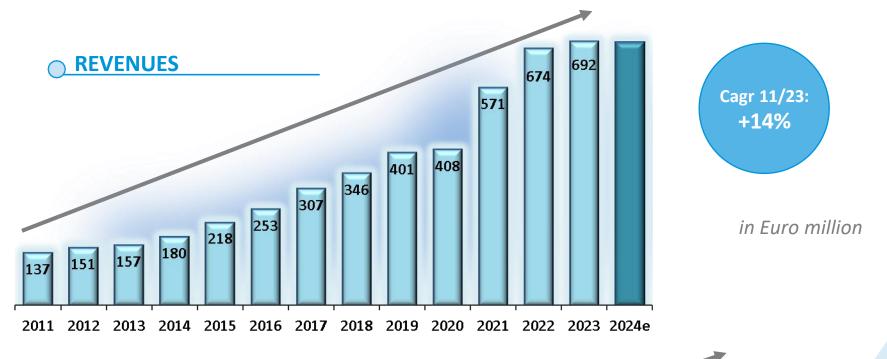
Compact sheet metal cutting system













MARKETS AND GROWTH DRIVERS



MINIMALLY INVASIVE SURGERIES:

- Painless procedures
- Lower risks and side effects
- Shorter hospital stays/Faster recovery
- Savings by Private & National Health Systems
- Attractive ROI for surgical services providers
- Rapidly Growing Urology laser market
- Consumables revenue stream in Urology

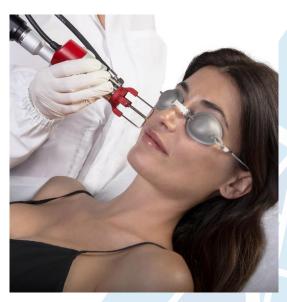




MEDICAL AESTHETICS MARKET TRENDS

- Aging demographics and increasing focus on improving appearance and youthfulness
- Growing interest in non-invasive or minimally invasive procedures and awareness of energybased aesthetic treatments
- Growing global obesity rate
- Reduction in procedure costs, attracting a broader patient base
- Aesthetic procedures becoming part of lifestyle and increasingly part of people's wellbeing
- Rapid growth expected







MARKET RESEARCHES GROWTH ESTIMATES

GLOBAL MEDICAL LASER MARKET

•	Mordor Intelligence	CAGR 13,4% to 2028
•	Fortune business insights	CAGR 13,1% to 2030
•	Global Market Insights	CAGR 14,5% to 2032
•	Research and Markets	CAGR 13,2% to 2030

With an estimated market size of \simeq \$5 Bln in 2021 including:

- Ophthalmology Dermatology Aesthetics- Dentistry
- Surgical -Gynecology Urology Cardiovascular

AESTHETIC LASER AND ENERGY DEVICES MARKET

•	Research and Markets	CAGR 9,45% 2023- 2028
		\$ 3,7Bn 2023 Market Size

Tecnavio CAGR 10,9% 2023- 2028
 \$ 3,9Bn 2023 Market Size








Laser cutting applications:

- Laser power increase + Cost reduction: enhanced flexibility, productivity and quality standards in manufacturing processes
- New application verticals
- Building and construction







Laser marking:

- Products identification and traceability
- Minimal environmental impact

Laser processing market:

Size: \$17,48 billion in 2021

Expected CAGR to 2030: 9,1%

Source: Grand view research

OUR STRATEGY AND MARKET APPROACH



Technical Knowledge



Electronics



Optics

Photonics

Mechanics



Fluid dynamics



Power electronics



Software

LASER



Application Expertise

Aesthetics



Surgery



Dermatology



Physiotherapy



Cutting



Marking



Art Conservation









- Speed
- Power
- Precision
- Selectivity
- Effectiveness











MID-TERM STRATEGIC VISION BASED ON:

- Continuous investment in R&D: maintaining the unmatched wideness of our product range by innovating existing technologies and developing new ones
- Cooperation with primary research institutions and KOL'S
- Excellent coverage of the target markets based on the widespread and loyal distribution network created over the years
- Focus on innovative products release, technical support and continuous training to our customers
- Unique Multi brand approach



ELEN"

WIDE RANGE OF PRODUCTS IN MEDICAL SECTOR

Hair removal



Skin Rejuvenation







Tattoo removal & Pigmented lesions



Body Contouring





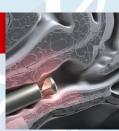
Urology




Dermatology




Gynecology



..AND IN INDUSTRIAL SECTOR









OUR PRODUCTS















- painful





I

+ effective

Attractive ROI for our customers





User friendly



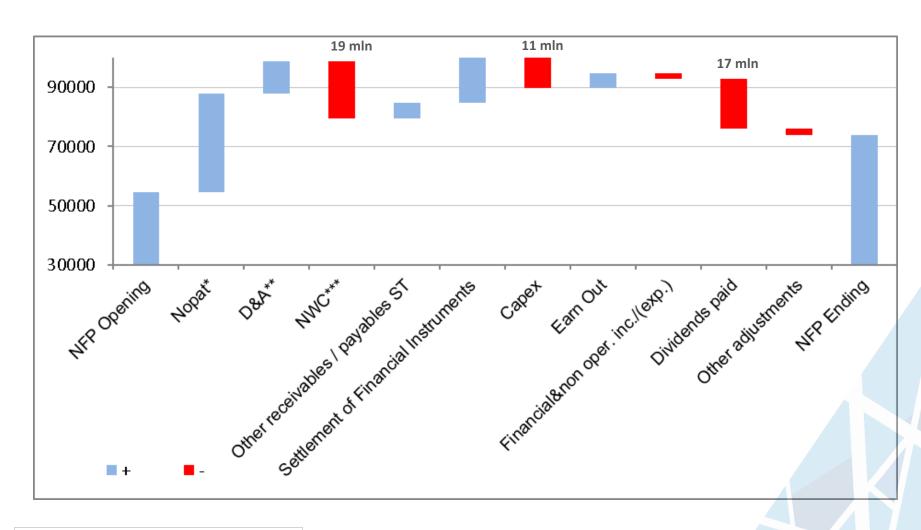
FINANCIAL HIGHLIGHTS



INCOME STATEMENT – 9M 2024

Euro '000	30/09/23	%	30/09/24	%	Var. %
	unaudited		unaudited		
Medical	287.954	58,4%	294.013	63,1%	2,1%
Industrial	205.057	41,6%	172.212	36,9%	-16,0%
Revenues	493.011	100,0%	466.225	100,0%	-5,4%
Gross margin	187.211	38,0%	190.282	40,8%	1,6%
Operating Expenses	44.393	9,0%	45.167	9,7%	1,7%
Staff espenses	80.938	16,4%	83.123	17,8%	2,7%
EBITDA	61.880	12,6%	61.992	13,3%	0,2%
Depr., amort., accruals	10.102	2,0%	11.111	2,4%	10,0%
EBIT_	51.778	10,5%	50.881	10,9%	-1,7%
Net financ.income(charges)	(866)	-0,2%	(1.621)	-0,3%	87,2%
Other income (expense) net	(42)	0,0%	4.551	1,0%	
EBT_	50.870	10,3%	53.810	11,5%	5,8%
	31/12/23		30/09/24		
			unaudited		
Net financial position	54.586		73.872		

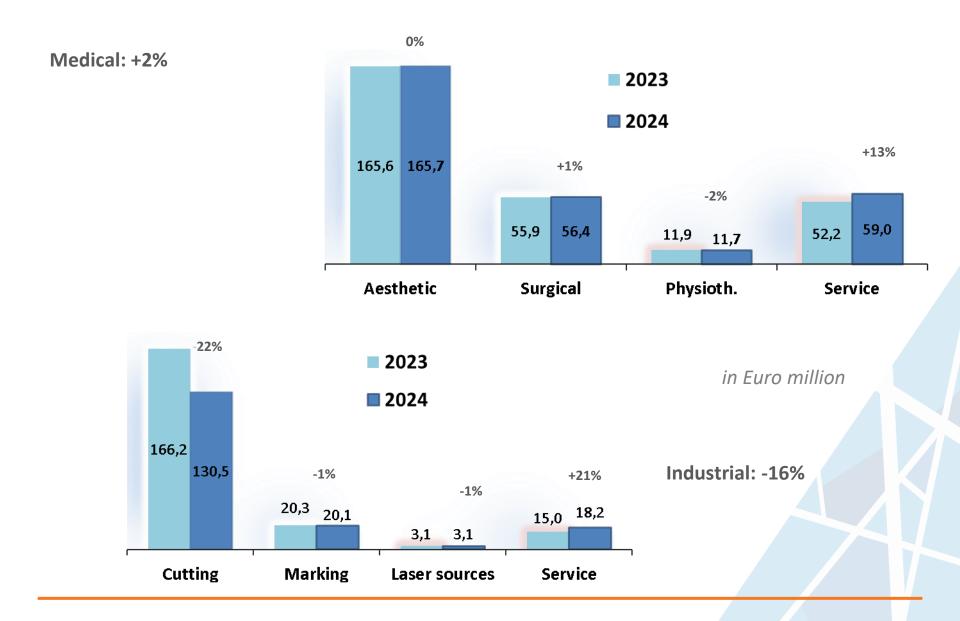
Q3-2023	%	Q3-2024	%	Var. %
unaudited		unaudited		
147.386	100,0%	153.263	100,0%	4,0%
55.738	37,8%	61.476	40,1%	10,3%
13.772	9,3%	13.773	9,0%	0,0%
25.741	17,5%	27.103	17,7%	5,3%
16.226	11,0%	20.601	13,4%	27,0%
3.322	2,3%	3.900	2,5%	17,4%
12.903	8,8%	16.700	10,9%	29,4%
162	0,1%	(1.153)	-0,8%	
(38)	0,0%	(234)	-0,2%	522,8%
13.028	8,8%	15.313	10,0%	17,5%
	unaudited 147.386 55.738 13.772 25.741 16.226 3.322 12.903 162 (38)	unaudited 147.386 100,0% 55.738 37,8% 13.772 9,3% 25.741 17,5% 16.226 11,0% 3.322 2,3% 12.903 8,8% 162 0,1% (38) 0,0%	unauditedunaudited147.386 100,0%153.26355.738 37,8%61.47613.772 9,3%13.77325.741 17,5%27.10316.226 11,0%20.6013.322 2,3%3.90012.903 8,8%16.700162 0,1%(1.153)(38) 0,0%(234)	unaudited unaudited 147.386 100,0% 153.263 100,0% 55.738 37,8% 61.476 40,1% 13.772 9,3% 13.773 9,0% 25.741 17,5% 27.103 17,7% 16.226 11,0% 20.601 13,4% 3.322 2,3% 3.900 2,5% 12.903 8,8% 16.700 10,9% 162 0,1% (1.153) -0,8% (38) 0,0% (234) -0,2%



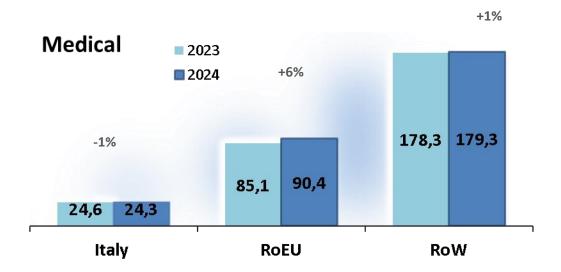
^{*} Nopat =Ebit-Income tax

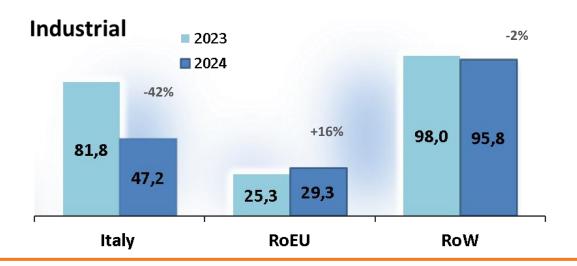
^{**}D&A= Depreciation, Accruals and Devaluation

^{***}NWC= Net Working Capital









	30/09/23	%	30/09/24	%	Var.%
Euro '000	unaudited				
Revenues	176.026		142.784		-18,9%
EBITDA	2.404	1,4%	5.218	3,7%	117,1%
EBIT	(604)	-0,3%	1.544	1,1%	
	31/12/23	%	30/09/24		
	unaudited		unaudited	_	
NFP	(26.467)	(21.257)		_	
				_	
Headcount	943		916	_	
				_	

CURRENT OUTLOOK

EBIT 2024 > EBIT 2023



MULTIPLES & COMPARABLES

Stockholder's Equity per share	4,9
Price / Book Value Adj.	2,5
EV /EBIT (90% EBIT)	14,7
EV / Sales (90% Sales)	1,6

El.En. Market Cap.	974,5 @ €12,17
Net financial position	73,9 @ 30/09/24
Financial investments m/l term	7,6 @ 30/09/24
Enterprise Value	893,0

Se	рt	3()th	, 2	024

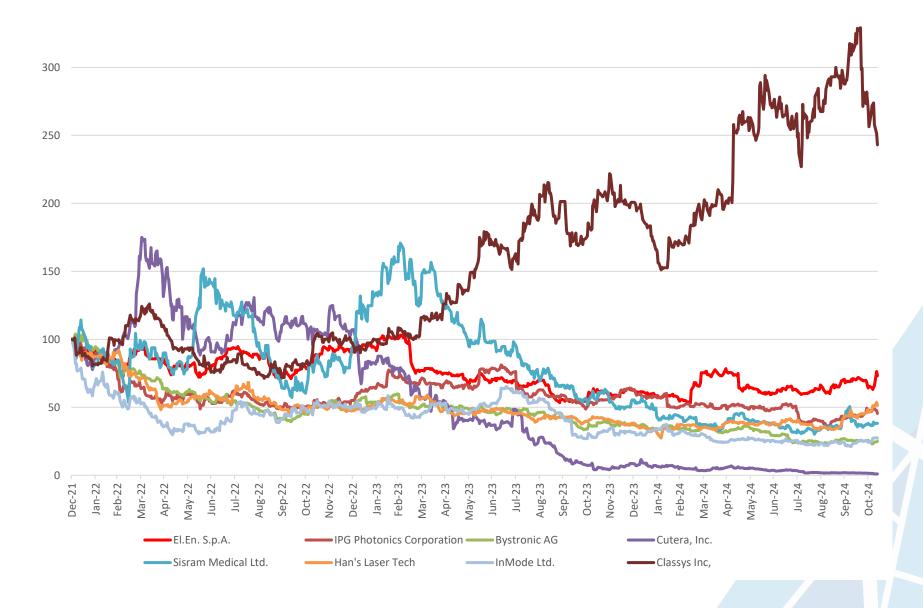
Sept 30th, 2024	-									
Medical/Aesthetic	Price on Dec.2, 2024	Revenue	Var.% Rev.	EBIT	EBIT %	MK.Cap.	EV	EV/Sales (*)	EV/EBIT (*)	P/Book Value
Cutera	\$0,45	\$106	-35%	\$(77)	-73%	\$7	\$381	2,7	n.a.	n.a.
InMode	\$19,60	\$297	-19%	\$85	29%	\$1.480	\$800	2,0	7,1	2,0
Beauty Health	\$1,53	\$251	-17%	\$(61)	-24%	\$189	\$399	1,2	n.a.	3,2
Venus	\$0,31	\$49	-16%	\$(21)	-42%	\$2	\$36	0,6	n.a.	0,2
Sisram Medical (2)	\$0,41	\$169	-2%	\$17	10%	\$198	\$175	0,5	5,2	0,4
Classys	€32,04	€ 115	22%	€ 59	51%	€ 2.256	€ 2.208	14,5	28,2	9,7
Industrial										
IPG Photonics Co.	\$78,76	\$743	-25%	\$(222)	-30%	\$3.370	\$2.358	2,4	n.a.	1,6
Han's Laser	¥26,79	¥10.047	8%	¥146	1%	¥27.010	¥26.988	2,0	138,6	1,7
Bystronic (2)	CHF 330	CHF 331	-29%	-CHF 23	-7%	CHF 599	CHF 198	0,3	n.a.	0,9
Amada (2)	1.455 JPY	201.376 JPY	4%	24.399 JPY	12%	493.110 JPY	404.563 JPY	1,0	8,3	0,9
Yamazaki	295 JPY	2.311 JPY	22,0%	69 JPY	3%	1.330 JPY	2.186 JPY	0,7	23,8	0,9
HuaGong Tech	¥36,47	¥8.967	25%	¥694	8%	¥35.980	¥37.700	3,2	40,8	3,6
El.En. (1)	€ 12,17	€ 466	-5%	€51	11%	€ 974	€ 893	1,6	14,7	2,5

⁽¹⁾ EV and multiplies as for previous slide

⁽²⁾ Financials @ 30.06.2024

^(*) Revenue, Ebit and earnings annualized







CONTACTS

El.En. S.P.A.

Enrico Romagnoli

Investor Relations Manager

tel. +39 055-8826807

E-mail: finance@elen.it

POLYTEMS HIR

Financial Communication, IR and Press Office

Bianca Fersini Mastelloni - b.fersini@polytemshir.it

Silvia Marongiu - s.marongiu@polytemshir.it

Tel. +39 06-69923324